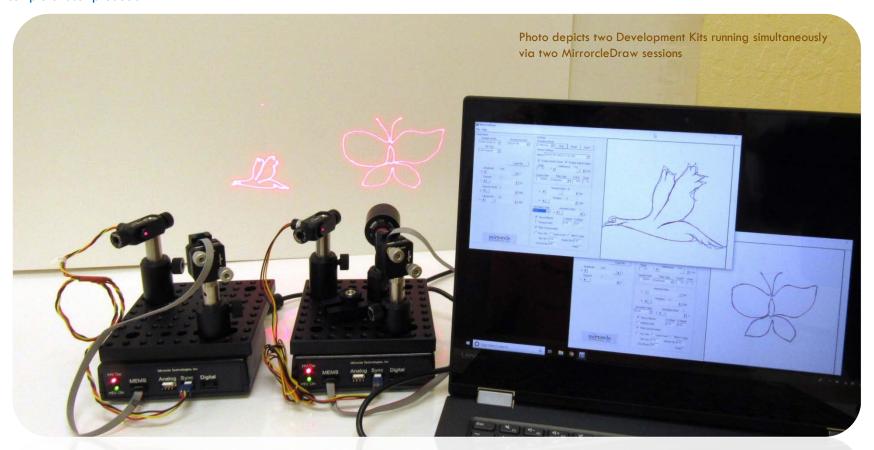
The products discussed in this guide are intended for development and prototyping purposes as **OEM** subsystems for incorporation into customer's prototypes and end products. Therefore, they do not comply with the appropriate requirements of FDA 21 CFR, section 1040.10 and 1040.11 for complete laser products.



MEMS MIRROR DEVELOPMENT KIT



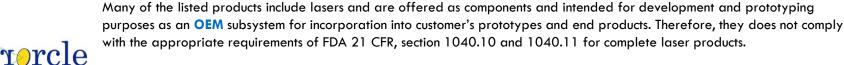
Last Revised: Nov. 2020

OVERVIEW

Mirrorcle Technologies, Inc.

Table of Contents

- MEMS Mirror Development Kits
 - DK-15: Standard Dev Kit
 - DK-16: Semi-Custom Dev Kit
 - DK-30: Dev Kit with Scan Module
 - DK-26: LiDAR/Imaging MEMS Dev Kit I
 - DK-27: LiDAR/Imaging MEMS Dev Kit II
- Development Kit Add-Ons
- Development Kit USB MEMS Controller
- Development Kit Software
 - Mirrorcle Software Suite
 - Software Development Kits
- Pricing and Availability





Development Kits

The listed products in this section are intended for development and prototyping purposes as an **OEM** subsystem for incorporation into customer's prototypes and end products. Therefore, they do not comply with the appropriate requirements of FDA 21 CFR, section 1040.10 and 1040.11 for complete laser products.

Mirrorcle Development Kits Overview

- \square Standard Development Kit (P/N: DK-015)
 - Standard Dev Kit has the three mirror sizes and actuators are preselected and premanufactured to reduce cost and delivery time.
 - Customers choose window and window mounting (see <u>Packages and Mounts</u> guide)
- Semi-Custom Development Kit (P/N: DK-016)
 - Semi-Custom Dev Kit allows users to select from various available actuator, mirror size and coating combinations to best suit their application.
 - Contact <u>sales@mirrorcletech.com</u> for more details on various options.
- Development Kit with a Scan Module (P/N: DK-030)
 - Dev Kit with Scan Module includes the EaZy4.0G scan module, a pre-assembled optomechanical cell with MEMS mirror, laser module and wide-angle optics, for rapid prototyping as a complete optical solution.



LiDAR/Imaging MEMS Development Kits Overview

- □ LiDAR/Imaging MEMS Dev Kit 1 (P/N: DK-026)*
 - Large diameter, large angle MEMS mirrors, typically used in coaxial imaging designs (both transmit and sense/receive paths going through the MEMS mirror).
 - Customers choose window and window mounting (see <u>Packages and Mounts</u> guide)
- □ LiDAR/Imaging MEMS Dev Kit 2 (P/N: DK-027)*
 - Medium diameter, large angle MEMS mirrors, fastest and most robust, typically used in biaxial/bistatic imaging designs only on illumination/transmit paths, or in shorter distance coaxial designs.
 - Customers choose window and window mounting (see <u>Packages and Mounts</u> guide)

*LiDARs, 3D Scanning, and include MEMS Mirrors and supporting hardware and software to assist developers with integration into complete prototypes and/or products. When combined with user's own ToF or FMCW receiver, they offer a very short route to a complete LiDAR reference design / prototype system. Similarly, developers of bio-imaging (OCT and other modalities) systems will find these a perfect fit. For a fully functional 3D LiDAR demonstrator kit see DEMO-07 Demonstrator Kit ("SyMPL 3D LiDAR") on Mirrorcle's website.

Note on Kit Pricing: as bundled, the LiDAR/Imaging Kits offer a nearly \$1000 discount from the list pricing of equivalent items (in a Semi-Custom kit with identical selections). This is offered along with shorter lead times however contents cannot be modified.



Standard Development Kit





Standard Development Kit - Contents

Three Gimbal-less Dual-Axis MEMS Mirrors

- 1.2mm, 2mm, 3.6mm diameter, Aluminum coated
 - Window coating options (see <u>Packages and Mounts</u> guide)



Includes all necessary cables and connectors



MEMS Mirrors in DK-016 (TINY20.4 connectorized packages)

- Mirrorcle Software Suite, with comprehensive documentation & support hours
- Laser and Optical Breadboarding
 - Red Laser module with TTL modulation input
 - \circ 90° optical mount for the laser module on a $\frac{1}{2}$ "-diameter post
 - 4.5" x 4.5" optical plate and two post holders
 - MEMS Mount "Horseshoe" (anodized aluminum) mounted on a kinematic mount (2-axis) and a $\frac{1}{2}$ "-diameter post. Includes screws and L-key.
- OPTIONAL Add-ons listed on Development Kit Optional Add-Ons section



Development Kit with Scan Module





Development Kit with Scan Module - Contents

EaZy4.0G Scan Module

- Optomechanical cell with MEMS mirror, laser and optics
- □ Green Laser module (520nm), set by Controller to \sim 10mW max.

USB MEMS Controller

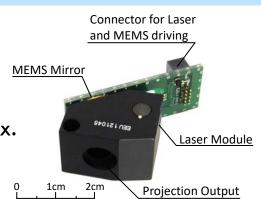
- Includes all necessary cables and connectors
- Mirrorcle Software Suite, with comprehensive documentation & support hours

Optical Breadboarding

- 2.5" x 2.5" optical plate and a 1.5" post holder
- 2" long (0.5" diameter) post with threading adapter for the Scan Module mounting screw
 - Scan Module is shipped pre-mounted on the post

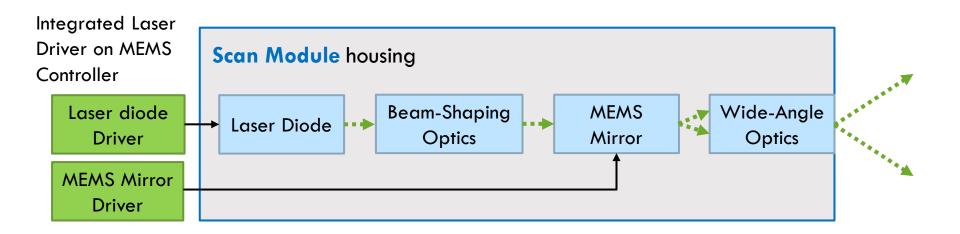
OPTIONAL Add-ons listed on Development Kit Optional Add-Ons section





Scan Module Overview

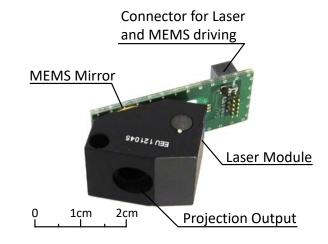
- The Scan Module is an easy to use opto-mechanical assembly of a laser source, beam shaping optics, Mirrorcle MEMS mirror and projection lens to achieve a large optical Field-of-View beam-steering capability.
- The modules have the laser diode pins available to be directly driven with an external laser diode driver.





Development Kit with Scan Module - EaZy4.0G Scan Module

- MEMS Mirror: A7M10.2-1000AL
- Bandwidth: ~2400Hz in LPF-based driving
- FoR: Approx. 30° x 30° Field of Regard
- Wavelength: Single laser diode source in:
 - □ Green (\sim 520nm), up to 30mW CW power
- Divergence (half angle): <2.25mrad</p>
- Repeatability: <0.005° each axis</p>
- MEMS Interface:
 - 10-pin 0.05" Samtec connector, mates with all Mirrorcle MEMS Controllers and Drivers outputs
- Laser Interface:
 - Shares 10-pin MEMS Interface connector (see above)
 - Direct access to Laser Diode terminals by header pins
 - Requires separate laser driver to control
- Recommended Driving Parameters:
 - Vbias = 90V
 - VdifferenceMax = 140V
 - HardwareFilterBw = 2400Hz



Example application in 3D Scanning Demonstrator Kit (DEMO-06)





LiDAR/Imaging MEMS Dev Kit I (DK-026)

Three Gimbal-less Dual-Axis MEMS Mirrors

- 4.6mm, 4.6mm, 5.0mm All three Gold coated
 - Window coating and mounting options (see <u>Packages and Mounts</u> guide)



MEMS Mirrors in DK-026 (TINY48.4 connectorized packages)

USB MEMS Controller

- Includes all necessary cables and connectors
- Mirrorcle Software Suite, with comprehensive documentation & support hours

Laser and Optical Breadboarding

- Red Laser module with TTL modulation input
- \circ 90° optical mount for the laser module on a $\frac{1}{2}$ "-diameter post
- 4.5" x 4.5" optical plate and two post holders
- MEMS Mount "Horseshoe" (anodized aluminum) mounted on a kinematic mount (2-axis) and a $\frac{1}{2}$ "-diameter post. Includes screws and L-key.
- OPTIONAL Add-ons listed on Development Kit Optional Add-Ons section



LiDAR/Imaging MEMS Dev Kit II (DK-027)



- Four Gimbal-less Dual-Axis MEMS Mirrors
 - □ 2.0mm, 2.0mm, 2.4mm, 2.4mm diameter All Aluminum coated

MEMS Mirrors in DK-027 (TINY48.4 connectorized packages)

- Window coating and mounting options (see <u>Packages and Mounts</u> guide)
- USB MEMS Controller
 - Includes all necessary cables and connectors
- Mirrorcle Software Suite, with comprehensive documentation & support hours
- Laser and Optical Breadboarding
 - Red Laser module with TTL modulation input
 - \circ 90° optical mount for the laser module on a $\frac{1}{2}$ "-diameter post
 - 4.5" x 4.5" optical plate and two post holders
 - MEMS Mount "Horseshoe" (anodized aluminum) mounted on a kinematic mount (2-axis) and a ½"-diameter post. Includes screws and L-key.
- OPTIONAL Add-ons listed on Development Kit Optional Add-Ons section



Development Kit Add-Ons

Mirrorcle Development Kit Optional Add-Ons

- Python Software Development Kit
- Wide Angle Lens
- Linux Development Kit
- Laser Tracking Bundle
- Wireless Option
- Android Development Kit (Includes Wireless Option)
- PSD Bundle



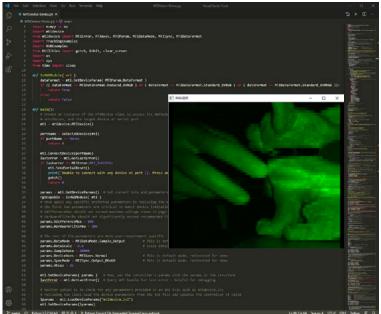
Python Software Development Kit Add-On

Additional SDK for development using Python language with the same functionality and capability of the Windowsbased C++ SDK. Includes a library of functions and multiple example scripts.



For users of Mirrorcle's Linux Development Kit Add-On, a Linux (Ubuntu x64) compatible version of the Python SDK is also provided.

- Python Software Development Kit includes:
 - MTIDevice-Demo.py
 - RGBExamples.py
 - TrackingExamples.py
 - Demo-Template.py
 - GenerateTextData-Demo.py



Python SDK in Windows example: Development Kit with Tracking Bundle Add-On used in Laser Imaging Mode



Wide Angle Lens Add-On





- Custom designed and built with 3 lens elements that will magnify the optical scan-angles of the system by approximately 2.5X. For example, if used with MEMS Mirrors with $\pm 5^{\circ}$ tip-tilt mech. Angle, scanned field of regard (FoR) of over 45° is achieved.
- □ Lens has 1/2" and 1" diameter elements and comes mounted on a 1/2" optical post with a post holder and a swivel element for position adjustment within the experimental breadboard. Lens elements are broadband anti-reflection coated.
- The part number includes the AR coating of the lens,
 e.g. WAL-A includes A-coating (visible wavelengths),
 also available with B, and C (Thorlabs AR coatings).
- Design information is available upon request after purchase of the Add-On.

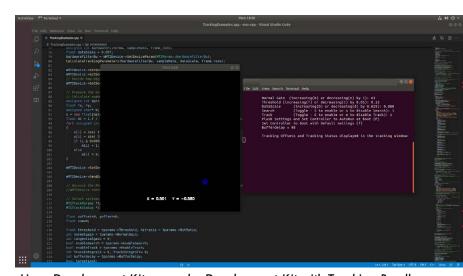


Linux Development Kit Add-On

- Mirrorcle's Linux Development Kit is built on Ubuntu 18.04 for the x64 architecture.
- It includes the complete C++ SDK as well as open-source examples of MTIDevice-Demo and MirrorcleLinearRaster.



- Mirrorcle Software Suite for Linux includes:
 - Applications:
 - MTIDevice-Demo
 - MirrorcleLinearRaster
 - MirrorcleListDevices
 - SDK:
 - C++ SDK
 - MTIDevice-Demo source code (C++)
 - MirrorcleLinearRaster source code (C++)




Linux Development Kit example: Development Kit with Tracking Bundle Add-On used in Laser Tracking Mode on a 64-bit Ubuntu Linux system.



Laser Tracking Bundle Add-On

- Tracking PhotoSensor PCB with lens and red optical filter
- Red and silver retro-reflective tape for tracking targets
- Software API for tracking commands in C++ and Matlab SDKs
- Software example project using C++ SDK
- Software example project using Matlab SDK

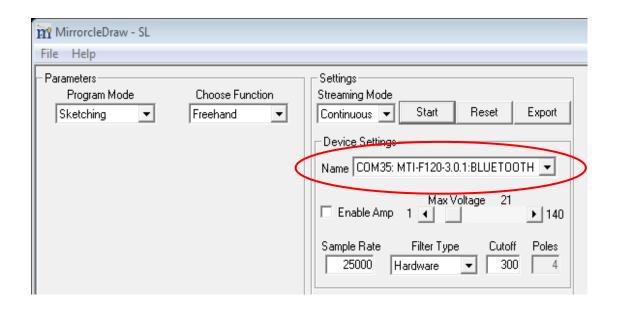


Laser Tracking Bundle Add-On in use with a Standard Devkit's 2mm MEMS Mirror A7M20.2-2000AL-TINY20.4. Mirror is co-mounted with a Tracking Photosensor addressing a common Field of View.



Wireless Option Add-On


- USB-SL MZ Controller is upgraded with a Bluetooth transceiver
- The firmware on the Controller supports USB and Bluetooth operation
- In wireless mode, the communication remains as high as 921kBaud
- Windows executables like MirrorcleDraw can detect wireless controllers if the host
 PC has Bluetooth connectivity and has paired with the Controller





Android Development Add-On

- Includes the 'Wireless Option' Mirrorcle USB-SL MEMS Controller with Bluetooth
- Android SDK: Application example Eclipse Project using Mirrorcle Android API 10.x
- Android SDK Guide
- Android Tablet or Smartphone device with preloaded application examples
- Controller powered by USB connection (possible by rechargeable USB battery)




```
| The last fidewise from the period of the mone of the period of the per
```





Optional Add-on – PSD Bundle



- The PSD Bundle consists of a PSD Module, optical breadboarding, and open-source C++ and Matlab examples for use with Mirrorcle Software Suite's C++ and Matlab SDKs.
- The PSD Module consists of a 20mm x 20mm duolateral PSD (Position Sensing Device) and conditioning circuits for powering the PSD and converting its output currents to X and Y positions, and a CW red laser module with focusing capability.
 - The open-source examples provided are intended for use with the Mirrorcle Software Suite and demonstrate the creation of Look-Up-Tables, characterizing MEMS devices' Angle vs. Vdifference responses, etc.



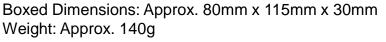
Development Kit Controller

USB MEMS Controller - "USB-SL MZ"

- Mirrorcle-designed MEMS Controller with a fast Microchip PIC32MZ MCU
- Its main function is to interface with Mirrorcle software applications or user software based on Mirrorcle software APIs, receive and store prepared waveforms in a buffer, and run/output those waveforms in open loop mode to drive a MEMS Mirror or a Scan Module, and to optionally trigger or sync with peripherals.
- Compatible with Mirrorcle Software Suite 10.4 and newer
- Powered and controlled by USB, <750mW power consumption
- Digital Output connector with 8 digital outputs correlated with MEMS output
- Available as OEM Controller (provided as a PCBA with no housing or cables)







OEM Dimensions: Approx. 87mm x 69mm x 20mm

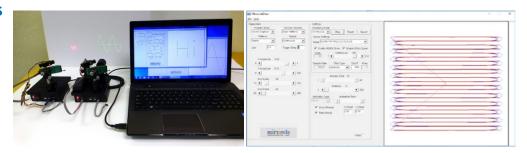
Development Kit Software Suite

Mirrorcle Software Suite - Platforms



Mirrorcle Software Suite - Windows

- Windows Applications
- C++ SDK
- Matlab SDK
- LabView SDK
- Python SDK see Add-Ons





Mirrorcle Software Suite - Linux (Ubuntu) - see Add-Ons



- Shell Applications
- C++ SDK



Mirrorcle Software Suite - Android - see Add-Ons

- **Android Applications**
- Java on Android SDK



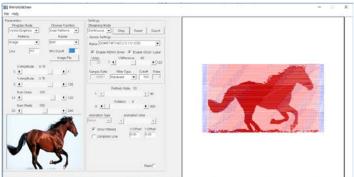



Mirrorcle Software Suite – Windows Applications

MirrorcleDraw is a powerful Windows-based application to control the two axes (tip and tilt) of a MEMS micromirror in a laser-beam steering system to deflect the laser beam in order to create vector images and animations.

- Create freehand and polyline sketches.
- Parameterized mathematical curves (Lissajous, Spirographs, Waveforms)
- Create raster patterns with various settings and rotate to any desired angle
- Display text in different fonts and multiple languages.
- Load ILDA format vector animations and create custom animations.
- Run the computer as a two-channel function generator.
- Select different types of filters, signal-processing schemes.
- Sample data files (.kpt and .smp) are provided
- Sample ILDA files are provided
- Sample image files are provided









Mirrorcle Software Suite – Windows Applications

MTIDevice-Demo –

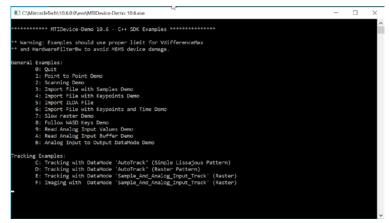
The compiled C++ SDK example project file which demonstrates a variety of ways to drive MEMS mirrors in point to point, scanning, rastering, and other modes.

MirrorcleLinearRaster –

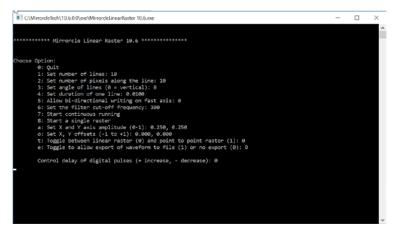
A command prompt based application that controls the two axes (tip and tilt) of a MEMS mirror in a laser beam steering system to deflect the laser beam in a line by line raster patter optimal for laser marking, bio-medical imaging and similar applications.

MirrorcleListDevices –

A small tool to scan the ports for Mirrorcle devices. It will report any Mirrorcle MEMS Controllers available for connection whether by USB connection or wireless (Bluetooth) and their respective COM ports.



MTIDevice-Demo 10.6



MirrorcleLinearRaster 10.6



Software Development Kits











Mirrorcle offers comprehensive Application Programming Interfaces (APIs) for generation of content (MEMS positions and correlated digital outputs), control and streaming of content, reading of analog inputs, synchronization with additional Controllers or peripherals, tracking, etc.

Mirrorcle APIs are available in multiple languages and on various platforms:

- Included in the Suite: C++ (Windows and Linux)
- Included in the Suite: LabVIEW (Windows)
- Included in the Suite: Matlab (Windows)
- Available Add-On: Python (Windows and Linux)
- Available Add-On: Java (Android)

Extensive documentation and references are provided at https://mirrorcletech.com/documentation/



Pricing and Availability

Pricing and Availability

- Contact <u>sales@mirrorcletech.com</u> for a formal quotation with most up to date pricing and lead time
- Typical lead time is 2 Weeks for the Standard Dev Kit and 3-4
 Weeks for other Kits and Add-Ons



Thank You for Choosing



Additional Resources:

- □ Mirrorcle MEMS Mirrors Technical Overview
- □ Mirrorcle Software Suite Applications User Guide
- SDK and other documentation is available online at:
 - https://www.mirrorcletech.com/documentation/
- Supporting documents, publications and sample device datasheets are available online:
 - https://www.mirrorcletech.com/wp/support/