Q2 series

DIODE PUMPED AIR-COOLED Q-SWITCHED LASER

FEATURES

Up to 80 mJ pulse energy and up to 2 W average power

Up to 100 Hz pulse repetition rate

Air cooled (water-free)

5 – 10 ns pulse duration

Smoothly variable pulse repetition rate for 1053 nm output wavelength models

> 2 G shot lifetime of pump diodes

Built-in sync pulse generator for triggering of user equipment

Remote monitoring and control via built-in **Ethernet** interface

Optional 2 – 3 ns pulse duration at up to 60 mJ pulse energy (short cavity version)

Optional attachable attenuator for fundamental wavelength

Optional attachable pulse energy monitor

Optional attachable 2nd harmonic generator

Optional stand-alone $2^{nd},\,3^{rd},\,4^{th}$ or 5^{th} harmonic generator

APPLICATIONS

Light Induced Breakdown Spectroscopy (LIBS)

Light Detection And Ranging (LIDAR)

LCD repair


Laser ablation/cleaning

Time-of-Flight Spectroscopy (TOFS)

Light Induced Fluorescence (LIF) Spectroscopy

Flash photolysis

Pulsed Light Deposition (PLD)





Q2 series diode pumped, fully air-cooled, Q-switched laser designed for wide range of applications that require high peak power pulses.

Our innovative water-free laser crystal end-pumping technology allows to produce Gaussian-like, low divergence laser beam. At the same time, Q2 is versatile platform that can be configured in many ways. It can be configured for 80 mJ pulse energy at 10 Hz pulse repetition rate. For high repetition rate configuration laser can produce up to 20 mJ at 100 Hz. The laser can configured to emit 1053 nm or 1064 nm wavelength from Nd:YLF or Nd:YAG laser crystals respectively. Due athermal properties of Nd:YLF crystal, at 1053 nm the laser can operate from single shot to maximum pulse repetition rate without changes in beam divergence or profile.

In short cavity configuration pulse duration can be reduced by 50% in comparison to standard configuration. Peak power of pulse can reach more than 30 MW at pulse energy up to 60 mJ.

Thermo-electric cooler based temperature control system eliminate risks associated with water cooling (leaks, organic contamination etc.) and reduce maintenance costs. If requested, standard fan-cooled heatsink can be detached from the laser body and laser can be mounted on user-supplied cold plate or other cooling system.

Innovative laser design resulted in compact, user-friendly turnkey system that requires little maintenance. There is no chillers or bulky power supplies that one needs fit under the table. All laser electronics is integrated into Q2 housing and the only external modules are lightweight controller box that provides laser control interfaces and mains adapter that provides 12 or 28 VDC, 30 – 100 W powering (depending on model).

Laser is controlled trough Ethernet port via build-in webserver. There is no need to install control software – any computer or even cell phone with modern web-browser will be able to control Q2. API is also provided for integration with user devices.

Low jitter triggering pulses for user equipment are available with up to 300 μ s lead in internal triggering mode. In external triggering mode, laser pulsing can be externally triggered from delay generator.

Laser functionality can be further extended by wide range of auxiliary equipment:

- > Second harmonic output can be produced from our attachable 2nd harmonic generator, model SHG.
- > Up to fifth harmonic output can be produced from our stand-alone H-SMART series harmonic generators.
- > Pulse energy can be adjusted with our motorized attenuator for fundamental wavelength beam.
- > Pulse energy can be monitored by our attachable pulse energy monitor with analog and/or digital output.

SPECIFICATIONS AT 10 Hz PULSE REPETITION RATE 1)

MODEL	Q2					
MODEL	-B10	-C10	-D10	-E10	-F10	
Wavelength		1053 nm				
Pulse repetition rate 2)	10 Hz					
Pulse energy	10 mJ	15 mJ	35 mJ	60 mJ	80 mJ	
Typical pulse duration 3)	< 8	8 ns	< 7	7 ns	< 5 ns	
Pulse energy stability 4)	< 0.5 % RMS					
Power drift 5)		± 3.0 %				
Beam profile		bell-shap	oed, >80% fit to	Gaussian		
Beam divergence ⁶⁾			< 1 mrad			
Polarization		linear, horizontal				
Typical beam diameter 7)	1.5	mm	2.0 mm	3.0 mm	4.0 mm	
Jitter 8)	< 0.5 ns RMS					
OPTIONAL HARMONICS GEN	IERATOR 9)					
Pulse energy						
526.5 / 532 nm	4 mJ	7 mJ	15 mJ	30 mJ	40 mJ	
351 / 355 nm	2.4 mJ	4.5 mJ	9 mJ	18 mJ	24 mJ	
263 / 266 nm	1.2 mJ	2.5 mJ	5 mJ	10 mJ	12 mJ	
211 / 213 nm	0.4 mJ	1 mJ	2 mJ	4 mJ	5 mJ	
OPTIONAL ATTENUATOR 10)						
Transmission range	0.5 – 95 %					
DIMENSIONS						
Laser head (W×L×H)	$160 \times 230 \times 141 \text{ mm}^3$					
Controller unit (W×L×H)	108 × 191 × 59 mm³					
Power adapter (W×L×H) 11)	$80 \times 120 \times 60 \text{ mm}^3 \text{ typical}$					
OPERATING REQUIREMENTS	3					
Cooling requirements	air cooled					
Ambient temperature	15 – 30 °C					
Relative humidity	10 – 80 % (non-condensing)					
Mains voltage	90 – 230 VAC, single phase, 47 – 63 Hz ¹²⁾					
Average power consumption	30	W	40 W	50 W	60 W	

Laser controller unit





- Due to continuous improvements all specifications are subject to change. Unless stated otherwise all specifications are measured at fundamental wavelength and maximum pulse repetition rate. The parameters marked typical are not specifications. They are indications of typical performance and will vary with each unit we manufacture.
- ²⁾ Factory-set pulse repetition rate is fixed at max repetition rate shown in the table.
- 3) At FWHM level at fundamental wavelength, measured with 350 ps rise time photodiode. Short pulse duration version is available, with pulse duration shorter by approx 50%. Inquire for detailed specifications.
- Measured during 30 seconds operation after warm-up.
- 5) Over 8 hour period after 20 minutes of warm-up when ambient temperature variation is less than ±2 °C.
- 6) Full angle measured at the 4σ level.
- Beam diameter is measured 20 cm from laser output at the 4σ level.
- 8) In respect to falling edge of pump diode triggering pulse.
- 9) Q2 is compatible with our attachable second harmonic generator (model SHG) and all models of stand-alone H-SMART harmonics generator. Pulse energies presented here are maximum values. Please refer to harmonic generator datasheets for detailed specifications.
- 10) Motorized attenuator intended to be attached to the laser housing. Transmission can be changed remotely trough laser web-server control interface.
- Power adapter dimensions might differ from indicated here, depending on model.
- 12) Laser can be powered from appropriate 12 or 28 VDC power source. Please inquire for details.





SPECIFICATIONS AT 20/50 Hz PULSE REPETITION RATE 1)

MODEL		Q2							
MODEL	-B20	-C20	-D20	-E20	-B50	-C50	-D50		
Wavelength		1053 or 1064 nm					1064 nn		
Pulse repetition rate 2)		20	Hz			50 Hz			
Pulse energy	10 mJ	20 mJ	40 mJ ³⁾	65 mJ ⁴⁾	10 mJ	20 mJ	40 mJ		
Typical pulse duration 5)	< 7	' ns	< :	5 ns	< 7 ns	< 6 ns	< 5 ns		
Pulse energy stability 6)				< 0.5 % RMS					
Power drift ⁷⁾				± 3.0 %					
Beam profile			bell-sha	ped, >80% fit to C	Gaussian				
Beam divergence 8)				<1 mrad					
Polarization		linear, horizontal							
Typical beam diameter 9)	1.5	mm	3.0 mm	4.0 mm	1.5 mm	2.5 mm	3.5 mm		
Jitter 10)	< 0.5 ns RMS								
351 / 355 nm 263 / 266 nm	5 mJ 3 mJ 1.5 mJ	10 mJ 6 mJ 3 mJ	25 mJ 15 mJ 7.5 mJ	35 mJ 20 mJ 10 mJ	3 mJ 1.5 mJ	6 mJ 3 mJ	12 mJ 6 mJ		
211 / 213 nm	0.5 mJ	1 mJ	2 mJ	3 mJ	0.5 mJ	1 mJ	2 mJ		
OPTIONAL ATTENUATOR	12)								
Transmission range	0.5 – 95 % 1 – 95 %				1 – 95 %				
DIMENSIONS									
Laser head (W×L×H)	$160 \times 230 \times 141 \text{ mm}^3$								
Controller unit (W×L×H)	$108 \times 191 \times 59 \text{ mm}^3$								
Power adapter (W×L×H) 13)	$80 \times 120 \times 60 \text{ mm}^3 \text{ typical}$								
OPERATING REQUIREMEN	NTS			>					
Cooling requirements	air cooled								
Ambient temperature	15 – 30 °C								
Relative humidity	10 – 80 % (non-condensing)								

70 W



Average power consumption

Mains voltage



30 W

40 W

Due to continuous improvements all specifications are subject to change. Unless stated otherwise all specifications are measured at fundamental wavelength and maximum pulse repetition rate. The parameters marked typical are not specifications. They are indications of typical performance and will vary with each unit we manufacture.

90 – 230 VAC, single phase, 47 – 63 Hz 14)

80 W

50 W

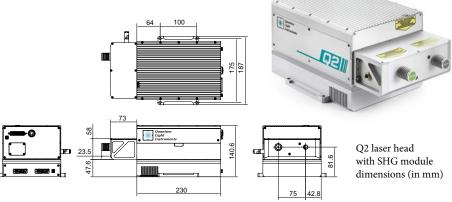
- ²⁾ Factory-set pulse repetition rate is fixed at max repetition rate shown in the table.
- 3) Pulse energy 40 mJ for 1053 nm and 35 mJ for 1064 nm
- 4) Pulse energy 65 mJ for 1053 nm and 60 mJ for 1064 nm.

100 W

80 W

- 5) At FWHM level at fundamental wavelength, measured with 350 ps rise time photodiode. Short pulse duration version is available, with pulse duration shorter by approx 50%. Inquire for detailed specifications.
- 6) Measured during 30 seconds operation after warm-up.
- Over 8 hour period after 20 minutes of warmup when ambient temperature variation is less than ±2 °C.
- 8) Full angle measured at the 4σ level.
- $^{9)}$ Beam diameter is measured 20 cm from laser output at the 4σ level.
- ¹⁰⁾ In respect to falling edge of pump diode triggering pulse.
- 11) Q2 is compatible with our attachable second harmonic generator (model SHG) and all models of stand-alone H-SMART harmonics generator. Pulse energies presented here are maximum values. Please refer to harmonic generator datasheets for detailed specifications.
- 12) Motorized attenuator intended to be attached to the laser housing. Transmission can be changed remotely trough laser web-server control interface.
- Power adapter dimensions might differ from indicated here, depending on model.
- 14) Laser can be powered from appropriate 12 or 28 VDC power source. Please inquire for details.







SPECIFICATIONS AT 100/200 Hz PULSE REPETITION RATE 1)

MODEL	Q2					
	-200	-100	-A100	-B100	-C100	
Wavelength	1064 nm					
Pulse repetition rate 2)	200 Hz	200 Hz 100 Hz				
Pulse energy	1 mJ	2.5 mJ	5 mJ	10 mJ	20 mJ	
Typical pulse duration 3)	< 10 ns		< 8 ns		< 7 ns	
Pulse energy stability 4)	< 0.5 % RMS					
Power drift 5)	± 3.0 %					
Beam profile	bell-shaped, >80% fit to Gaussian					
Beam divergence 6)	<2 mrad		<1.5 mrad		<1 mrad	
Polarization	linear, horizontal					
Typical beam diameter 7)	1.5 mm		2.0 mm	2.5 mm	3.5 mm	
Jitter 8)	< 0.5 ns RMS					

OPTIONAL HARMONICS GENERATOR 9)

Pulse energy					
532 nm	0.5 mJ	1.25 mJ	2.5 mJ	5 mJ	10 mJ
355 nm	0.25 mJ	0.7 mJ	1.5 mJ	3 mJ	6 mJ
266 nm	0.1 mJ	0.3 mJ	0.7 mJ	1.5 mJ	3 mJ
213 nm	0.02 mJ	0.1 mJ	0.25 mJ	0.5 mJ	1 mJ

OPTIONAL ATTENUATOR 10)

DIMENSIONS

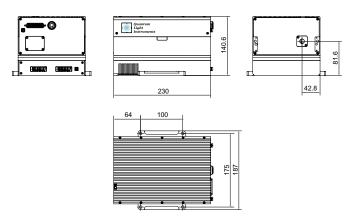
Laser head (W×L×H)	$160 \times 230 \times 141 \text{ mm}^3$
Controller unit (W×L×H)	$108 \times 191 \times 59 \text{ mm}^3$
Power adapter (W×L×H) 11)	$192 \times 178 \times 46 \text{ mm}^3 \text{ typical (for +28 VDC output)}$

OPERATING REQUIREMENTS

OPERATING REQUIREMENTS	.5					
Cooling requirements	air cooled					
Ambient temperature	15 – 30 °C					
Relative humidity	10 – 80 % (non-condensing)					
Mains voltage	90 – 230 VAC, single phase, 47 – 63 Hz ¹²⁾					
Average power consumption	40 W	50 W 70 W 80 W 100 W				

- Due to continuous improvements all specifications are subject to change. Unless stated otherwise all specifications are measured at fundamental wavelength and maximum pulse repetition rate. The parameters marked typical are not specifications. They are indications of typical performance and will vary with each unit we manufacture.
- ²⁾ Factory-set pulse repetition rate is fixed at max repetition rate shown in the table
- 39 At FWHM level at fundamental wavelength, measured with 350 ps rise time photodiode. Short pulse duration version is available, with pulse duration shorter by approx 50%. Inquire for detailed specifications.
- Measured during 30 seconds operation after warm-up.
- 5) Over 8 hour period after 20 minutes of warm-up when ambient temperature variation is less than ±2 °C.
- ⁶⁾ Full angle measured at the 4σ level.
- ⁷⁾ Beam diameter is measured 20 cm from laser output at the 4σ level.
- 8) In respect to falling edge of pump diode triggering pulse.
- 9) Q2 is compatible with our attachable second harmonic generator (model SHG) and all models of stand-alone H-SMART harmonics generator. Pulse energies presented here are maximum values. Please refer to harmonic generator datasheets for detailed specifications.
- 10) Motorized attenuator intended to be attached to the laser housing. Transmission can be changed remotely trough laser web-server control interface.
- Power adapter dimensions might differ from indicated here, depending on model.
- ¹²⁾ Laser can be powered from appropriate 12 or 28 VDC power source. Please inquire for details.

DRAWINGS



Q2 laser head dimensions (in mm)





AUXILIARY EQUIPMENT

Compatible with our attachable $2^{\rm nd}$ harmonic generator, model SHG.

Compatible with all our H-SMART series harmonic generators

Attachable motorized attenuator for fundamental wavelength beam.

Attachable pulse energy monitor with analog and/or digital output

上海昊量光电设备有限公司

中国区代理

官网: www.auniontech.com 电话: 185 0177 0670 邮箱: jiabin-wei@auniontech.com 地址: 上海市徐汇区漕宝路 86 号光大会展中心 F 座 3 楼 Quantum Light Instruments Ltd. Mokslininku 6A LT-08412, Vilnius, Lithuania