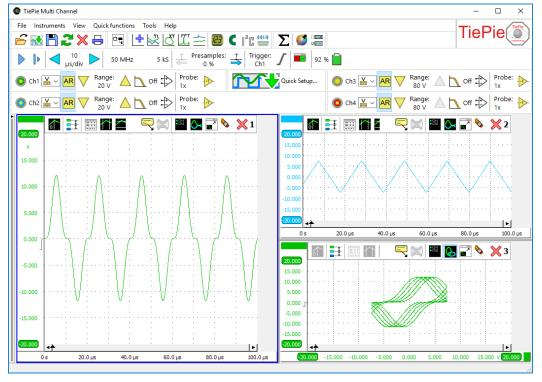
### WiFiScope WS6 DIFF

# 250 MHz bandwidth, 1 GSa/s, 256 Mpts 14 bit wireless connected differential WiFi PC oscilloscope



The high resolution WiFi oscilloscope with the lowest noise and high sensitivity with 4 differential input channels and an amazing 256 million point record length that can be filled with a sample rate of 1GSa/s. This is the most powerful, portable, battery powered and versatile WiFi PC oscilloscope, EMI pre compliance tester, high resolution multimeter and more..., incorporating innovative technology such as SafeGround, SureConnect and CMI interfacing and universal connection through WiFi, wired LAN and SuperSpeed USB 3.0.



Step into the Next Generation of High Performance WiFi PC oscilloscopes.

The best way to experience that superiority of the WiFiScope WS6 DIFF series PC oscilloscopes is to use one.

See www.tiepie.com/WS6D





### WiFiScope WS6 DIFF, the differential WiFi oscilloscope full of technology

Key facts of this high sensitivity best in class WiFi oscilloscope:

- WiFi connection, wired LAN connection and SuperSpeed USB 3.0 connection
- Battery powered for hours of fully galvanically isolated measuring
- 1 GSamples per second sample rate WiFi oscilloscope
- 14-16 bit High Resolution, 256 times more amplitude resolution than an 8 bit oscilloscope
- Lowest noise WiFi oscilloscope in the market
- DC Accuracy of 0.25 % and 0.1 % typical
- Differential inputs. Each input can be switched to single ended with SafeGround protection
- SureConnect connection test on each channel
- Extremely accurate EMI pre complicance tester with special EMI probe set
- CMI interfacing to combining multiple instruments for fully synchronized measuring
- Up to 250 MHz analog bandwidth
- Switchable hardware-based bandwidth limiter of 150 MHz, 100 MHz and 50 MHz
- Highly accurate 1 ppm timebase
- Super zoom up to 256 Million samples deep buffer memory
- Spectrum analyzer with 32 million bins
- High Performance Digital Multimeter (DMM)
- Very fast 200 MSamples per second data acquisition via USB
- Protocol analyzer
- Quick Setup fast to work with all types of measurements
- I/O blocks to build your own measurement
- An API and SDK to build your own software
- WiFi, 1 Gbit LAN and SuperSpeed USB 3.0 connection
- Free software and firmware updates
- 2 years warranty, 5 years optional

The WiFiScope WS6 DIFF provides the best that is available in industry, for a limited budget. The flexibility and quality that the WiFiScope WS6 DIFF offers is unparalleled by any other oscilloscope in its class.

#### Models

The WiFiScope WS6 DIFF is available in three different models with an extended memory option (XM), with EMI option (E), with SafeGroundoption (G) and with optional SureConnect connection test and resistance measurement (S).

WiFiScope WS6 DIFF model		1000	500	200
Maximum sampling rate		1 GSa/s	500 MSa/s	200 MSa/s
Maximum streaming rate		200 MSa/s	100 MSa/s	40 MSa/s
Maximum record length	standard model	1 Mpts	1 Mpts	1 Mpts
Maximum record length	XM option	256 Mpts	256 Mpts	256 Mpts

### The right choice

The WiFiScope WS6 DIFF series WiFi PC oscilloscope, fully packed with technology for all your advanced measurements now and in the future.

This small, light and portable WiFi oscilloscope captures and displays significantly more signal to solve your measurement problem. Because of this, the WiFiScope WS6 DIFF series is an ideal choice for demanding measurements.

Expand your channels with the CMI interface and build a comprehensive measuring system in seconds with a lot more than 4 channels and also add AWG generators such as the WiFiScope WS5.



#### WiFi connected

Using a computer based oscilloscope was never easier than with the WiFiScope WS6 DIFF: simply switch it on and start the software on the computer:

- no power cables required as it is battery powered and can operate hours on a fully charged battery
- no interface cables required as it uses WiFi to connect to the computer

This allows you to measure fully floating, fully isolated from your computer. The WiFiScope WS6 DIFF can be placed near any test subject that may be hard to reach, or on moving objects, where wired connections are not possible.

Because the WiFiScope WS6 DIFF is not connected to the computer, there is no risk of damaging the computer.

#### LAN connected

When measuring in remote locations where a wired network is available, the WiFiScope WS6 DIFF can also be used through its LAN port. Measurements can then be performed from any location via the network, without having the computer to be close to the test subject.

Using its 1 Gbit LAN connection, the WiFiScope WS6 DIFF can achieve higher streaming performance than via WiFi.

### **USB 3.0 connected**

When wireless measuring or LAN connected measuring is not required or not possible, the WiFiScope WS6 DIFF can also be connected via its USB3 port. This gives the benefit of even higher streaming performance. Additionally, when connected via USB, the WiFiScope WS6 DIFF can be combined with oscilloscopes via its CMI interface.

### Rugged industrial design

The WiFiScope WS6 DIFF features a rugged design. Its enclosure is fitted with rubber protectors at the front and the rear. These help absorbing shocks and protect the WiFiScope WS6 DIFF against damage by mechanical shocks.

The rubber protects the connectors at the front and the rear of the WiFiScope WS6 DIFF.

Additionally, the rubber prevents your WiFiScope WS6 DIFF from sliding. The rubber protectors have special notches that simplify stacking instruments. Holes are included that allow to connect a strap to hang the instrument near the test subject.



### Safe measuring using differential inputs

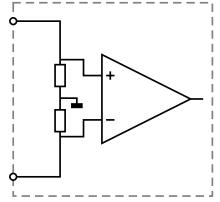


Most oscilloscopes are equipped with standard, single ended inputs, which are all referenced to ground. The grounds of all inputs are connected to each other and to the ground of the scope. This means that one side of the input is always connected to ground

and the other side to the point of interest in the circuit under test. Therefore the voltage that is measured with an oscilloscope with standard, single ended inputs is always measured between that specific point and ground.

The WiFiScope WS6 DIFF is a four channel oscilloscope with differential inputs. A differential input is not referenced to ground, but both sides of the input are "floating". The inputs do not have a common ground connection. It is therefore possible to connect one side of the input to one point in the circuit and the other side of the input to the other point in the circuit and measure the voltage difference directly.

With the differential inputs it is possible to measure four totally unrelated signals simultaneously. It is not possible to create a short circuit through the oscilloscope or through a second device connected to your computer and to the test subject, like e.g. a logic analyzer.



Differential inputs: no risk of damaging the test subject, the oscilloscope or the computer.

Read more at www.tiepie.com/articles/differential-measurements

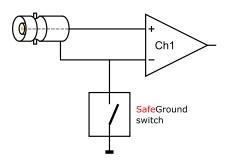


SafeGround gives the possibility to use the oscilloscope inputs both as single ended and as differential. When SafeGround is active and you accidentally create a wrong connection that causes a short circuit, SafeGround will disconnect the ground of the input

channel without damaging the oscilloscope or PC. You can therefore simply switch from a differential input to a single ended input without worrying if anything will damage because of a short circuit current\*. The WiFiScope WS6 DIFF is the only oscilloscope in the world with this unique SafeGround protection. And as you all know, a connection mistake is easily made, which will now have no more strange and financial consequences because of SafeGround as the short circuit current is limited thanks to SafeGround.

Background: The advantage of an oscilloscope with differential inputs is that there are no connections between the channels and with the ground of the computer. It is therefore not possible to create a short circuit. With SafeGround enabled you can connect a standard 1:10 probe to your channel, this is not possible with a standard differential channel of other oscilloscope manufacturers. Sometimes it is also required to perform a single ended measurement, but then there is a risk of a short circuit.

When you do want to measure with a single ended input, your input is connected to the ground of your oscilloscope and your computer (the alligator clip of your probe is directly connected to ground). The input channels are also connected to each other. When you connect the alligator clip of your probe accidentally to a point in your test subject that is not at ground level but to a point with an elevated voltage, a short circuit current will flow through your probe, oscilloscope and computer. This can cause serious damage to the test subject, the scope and the computer. SafeGround avoids this and safes you a lot of misery. SafeGround can be enabled individually for each channel of the WiFiScope WS6 DIFF.



SafeGround protects your scope, your computer and your circuit under test against accidental wrong ground connections.

SafeGround properties:

- Low switch off current
- High speed switching
- High voltage protection
- SafeGround on each channel

### SureConnect connection test on each channel



TiePie engineering is the first oscilloscope manufacturer to implement SureConnect technology. While measuring, the revolutionary SureConnect technology checks in real time whether a test probe is in physical and electrical contact with the test subject.

Assuring a good connection of a probe with a test subject may not always be easy. The subject under measurement may be dirty, oxidized or an (invisible) protective layer may be present. Or, the test subject may be hidden, making visible contact confirmation impossible. Also, capacitive coupling between test probe and test subject can result in measuring a distorted version of the actual signal, wrongly suggesting a connection. Simply activate the SureConnect connection test and you know whether there is contact or not.

See a demonstration of SureConnect at https://youtu.be/MinFpSFvtIY



SureConnect: no more doubt whether your probe doesn't make contact or there really is no signal.

### Highly accurate 1 ppm oscilloscope timebase



The time base accuracy of the WiFiScope WS6 DIFF is 25 to 100 times better than the comparable instruments of the competition. With a time base accuracy of 1 ppm, frequency and timing can be measured very accurately.

Coupling multiple instruments to a large combined instrument does not affect the time base accuracy, the timing deviation between the coupled instruments is 0 ppm.

<sup>\*</sup>Maximum short circuit current is 500 mA.

### Resistance measurement on each channel



Many sensors are based on variable resistors. Use your WiFiScope WS6 DIFF in the resistance setting to test them, no more need to take a separate ohm meter. Resistance values can be displayed as a number, but it is also possible to display the resistance variation

in time, in a graph: an **Ohm scope**.

The Ohm scope uses the same inputs as the oscilloscope. Changing the measure leads is not required. The advanced protection against over voltage ensures that the Ohm scope withstands high voltages.

A typical application is to create resistance graphs of special resistors like NTCs and PTCs. Use e.g. channel 1 to measure the resistance of the PTC and channel 2 to measure the temperature. An XY plot will then show the resistance variation as a function of the temperature.

Advantages of the Ohm scope are:

- Capture fast resistance changes in a graph.
- Detect and locate carbon track defects in a variable resistor.

### Switchable hardware-based bandwidth limiter



ually.

It seems reasonable to assume that more bandwidth is better, but a wider bandwidth gives more noise. To reduce your noise you can switch the bandwidth limiter on. Enabling the bandwidth limit also avoids under sampling. When a lot of noise appears on your signal and triggering becomes unstable, switching the bandwidth limit on will give a stable triggering. The bandwidth limit can be enabled for each channel individ-

Range: Off	*	Probe: 1x	
Range: 150 MHz	*	Probe: 1x	
Range: 100 MHz	*	Probe: 1x	
Range: 50 MHz	<b>\$</b>	Probe: 1x	-

### High amplitude resolution, 256 times more than a standard oscilloscope



A standalone oscilloscope usually has a low resolution of 8 or 9 bit, combined with a limited display of just 5.7" or 8.5", displaying the measured signals in their actual resolution. Zooming in will then not reveal more details.

The WiFiScope WS6 DIFF has high resolutions of 14 and 16 bit, making it a truly high precision oscilloscope. With a high resolution, the original signal is sampled much more accurate, the quantization error is much lower.

To display a signal measured with the WiFiScope WS6 DIFF high resolution oscilloscope at the same level of detail as the standalone oscilloscope, the display can be 256 times larger. Viewing the signals on a 24" monitor immediately gives a very detailed impression of the signal. The smallest deviations are very well visible and because of the high resolution, it is still possible to zoom in and reveal additional details.



Shown are two displays, both showing a measurement of the same signal. The left display size corresponds to a size comparable to a standalone oscilloscope; at 8 bit resolution, zooming will not reveal more details. The right display corresponds to a maximized window on a standard PC screen; at 14 bit resolution, zooming will still reveal more details.

### Mega deep memory of up to 256 MSamples per channel



When measuring at high sample rates, a long record length is a must, otherwise the acquisition buffer is full before the signal is measured. Where most oscilloscopes have 2.5 kSamples or 100 kSamples memory, the WiFiScope WS6 DIFF has up to 256 MSam-

ples memory per channel, depending on the selected resolution and the number of active channels. When measuring at 14 bit resolution and all four channels, the available memory is 32 MSamples per channel. This gives the user 300 to 10000 times more memory. The advantage of deep memory is that once-only fast phenomena can be measured accurately or complete serial communication signal blocks like CAN Bus signals can be measured all at once.

To the right, a 256 million samples long measurement is shown. The same signal is shown three times in different zooming factors, the bottom graph shows just 256 ns of the total 356 ms, a zoom factor of 1 million. It still provides enough detail for accurate signal analysis.

In the USB 3.0 spectrum analyzer, the deep memory gives the advantage that a large dynamic range is created which sets troubleshooting in the frequency domain as a new standard.



The unlimited super zoom feature of the WiFiScope WS6 DIFF allows to zoom in up to one individual sample, no matter what record length was selected.

### Combining multiple instruments for fully synchronized measuring



The WiFiScope WS6 DIFF is equipped with the sophisticated CMI bus, allowing to connect multiple WiFiScope WS6 DIFF's to each other, which then can be used as a combined instrument \*. All instruments will measure at the same sample frequency (0 ppm

deviation!) Apart from a synchronization bus, the CMI also contains a trigger bus and a detection bus. Multiple WiFiScope WS6 DIFF's can be connected to each other using a coupling cable. The maximum number of instruments is only imited by the number of available USB ports.

When the Multi Channel software is started, the coupled WiFiScope WS6 DIFF's are identified and automatically combined to a larger instrument. Both the synchronization bus and the trigger bus are automatically terminated at both ends with the correct impedance. Placing terminators is not required by the user. Combining the instruments is fully automatic. This unique possibility to create e.g. a 12 channel instrument is only available with TiePie engineeringoscilloscopes.

The WiFiScope WS5 (www.tiepie.com/WS5) is also equipped with the CMI bus. Coupling a WiFiScope WS6 DIFF with a WiFiScope WS5 gives a 6 channel measuring system with Arbitrary Waveform Generator.

See the CMI bus in action at https://youtu.be/20L\_exU3Reg

\* Combining is only available when the WiFiScope WS6 DIFF is connected via USB.



With a WiFiScope WS6 DIFF and a WiFiScope WS5 and a coupling cable you get a 6 channel oscilloscope with a high resolution of 14 bits and a maximum sampling rate of 100 MSa/s in a matter of seconds (no special software or hardware modifications required).

### Very fast 200 MSamples per second streaming Data logger



When unlimited deep memory is required, it is possible to stream the measured data directly to disk. The WiFiScope WS6 DIFF is capable of streaming up to 200 million samples per second, at 12 bit resolution, when measuring 1 channel and connected via USB \*. When measuring at 16 bit resolution on all four channels, streaming measurements can be performed up to 6.25 MSa/s. Using streaming measuring,

difficult problems can be measured easily and traced back and analyzed.

<sup>\*</sup> When connected via WiFi or LAN, the maximum record length is limited to 64 MSamples.

<sup>\*</sup> When connected via WiFi or LAN, the maximum streaming rate is limited and depends on the network speed and quality.

### High performance WiFi digital multimeter



With the high resolution of 16 bits, the WiFiScope WS6 DIFF can be used as a comprehensive and accurate high performance digital multimeter with good specifications (like e.g. RMS, peak-peak, Max, Min, Mean, Variance, Standard deviation, Frequency, duty cy-

cle, Crest factor, Rise time, Fall time, dBm, etc.). Both numerical and gauge displays are available. The stable and very accurate time base of the WiFiScope WS6 DIFF of 1ppm make very accurate frequency and time measurements possible. These qualities make an extra multimeter or frequency counter redundant and make the WiFiScope WS6 DIFF unique in its class.



Highest DC accuracy in the industry of 0.1 % typical

### Troubleshooting in the frequency domain

The WiFiScope WS6 DIFF definitely brings an end to the idea that spectrum analyzers are expensive, hard to control and difficult to understand. The large flexibility of the spectrum analyzer makes it not just suitable for measuring high frequency signals of transmitters and receivers. A spectrum analyzer displays frequency along the X axis and along the Y axis the magnitude of the signal is displayed. This is called a frequency domain display.

When troubleshooting, usually an oscilloscope is used. But when the disturbance is small in amplitude and contains many frequencies, these signals are badly visible on an oscilloscope. They appear like noise signals. But, when these signals are viewed in the frequency domain, a much better overview is presented of the disturbance signals that are present and which frequencies they contain.

When e.g. measurements are performed on a system that contains switch mode power supplies, the disturbances caused by a power supply are easily detected by measuring in the frequency domain. The switch frequency of the switch mode power supply is measured by holding the probe close to the inductor of the power supply. This unique switch frequency is now known and can be stored in a reference channel. When this frequency is also measured at other locations in the system, the frequency is caused by the power supply. Precautions can be made to suppress the disturbing signal from the switch mode power supply. The suppression can be measured directly by the WiFi-Scope WS6 DIFF USB 3.0 spectrum analyzer.

Because the WiFiScope WS6 DIFF measures with a very high resolution in the frequency domain, disturbances can be detected and analyzed at one tenth of a Hertz accuracy. Up to 64 million frequency components can be displayed in a graph. Because of the high resolution of the WiFiScope WS6 DIFF (14 and 16 bit resolution and up to 128 MSamples), small disturbances can be easily detected. When a precaution is made to suppress the disturbance, its effectiveness can immediately be checked with the WiFiScope WS6 DIFF. With the high resolution and the large memory of the WiFiScope WS6 DIFF, a spectrum with a dynamic range of more than 120 dB can be measured. This is unique in its class. With this large dynamic range, distortion measurements can be well performed.



A spectrum with 10 million points and a real time bandwidth of 0-250 MHz, gives you a bin width of 25 Hz and a pulse detection of 2 nsec.

This method of troubleshooting is only possible (and unique for the WiFiScope WS6 DIFF) because the WiFiScope WS6 DIFF contains:

- 250 MHz bandwidth
- 14 and 16 bit resolution
- up to 128 Million samples memory
- very fast FFT calculations

### **Protocol** analyzer

00110 •••••

The various serial protocol analyzers of the WiFiScope WS6 DIFF can be used to analyze and debug serial data buses. The data is displayed in an elaborate table with information on the serial data. Locating "wrong" data packets has become very easy. For each de-

veloper or service technician this is a welcome option. Protocol analyzers for CAN bus data, I<sup>2</sup>C communication and various other serial data communications are available.

To the right, decoded CAN bus messages are shown.

## File Instruments View Quick-Insections Tools Help | Image: Image Ш 器展開 □ □ □ □ □ □ 7

### EMI pre compliance tester



The powerful capabilities of the WiFiScope WS6 DIFF EMI analyzer give the user the possibility to quickly perform a good EMI compliance test. With this cost effective test, time and money are saved by avoiding extra visits to expensive EMC testing facilities. The sup-

plied TP-EMI-HS6 probe set contains three magnetic field (H field) probes and one electric field (E field) probe. The tripod ensures that the probes can be positioned properly at the object under test.

The WiFiScope WS6 DIFF EMI analyzer has a very low resolution bandwidth of up to 7.45 Hz (at a span of 500 MHz), which is unique in its class. As a result, details in each part of the spectrum can be analyzed thoroughly.

To clarify: a resolution bandwidth of 7.45 Hz at a span of 500 MHz gives a total of 67,108,864 spectral components. When your display is 1920 pixels wide, you require 34,952 displays to show the full spectrum 1:1. 34,952 displays with a width of 50 cm (23" diagonal) each, gives a total display width of 17.47 km (10.85 mile)! So, if you zoom in 35,000 times, you will get the spectral components 1:1 on your display. That is exceptional for an EMI analyzer and it makes each frequency component very well visible.

The WiFiScope WS6 DIFF EMI analyzer consists of a WiFiScope WS6 DIFF-1000 with **option E** installed. Option E also requires options **XM** (extended memory) and **G** (SafeGround) to be installed. Option E also includes the EMI probe set TP-EMI-HS6.

The EMI probe set TP-EMI-HS6 is a complete set of probes, conveniently packed in a carry case. The set contains three differently sized H field probes and an E field probe. To connect the probes to the scope, a short semi flexible antenna cable and a long flexible antenna cable are included. For proper grounding and termination, a grounded 50 Ohm terminator is also included. The tripod allows exact positioning of the probe near the test subject.





The EMI probe set TP-EMI-HS6.

### Fast to work with the WiFiScope WS6 DIFF and Quick Setups



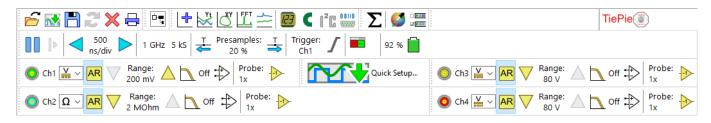
To simplify setting up measurements, the Multi Channel software contains a large number of Quick Setups, for almost any application. A Quick Setup contains the basic settings for a specific measurement as well as additional information regarding the selected

Quick Setup, like e.g. how the instrument and/or accessories need to be connected. Quick Setups can also contain reference signals. After loading the Quick Setup, that specific measurement can be performed and if needed, small adjustments to the setup can be made.

The Quick Setups are carefully organized in a tree structure, ordered by application. Just a few mouse clicks allow to perform a complex measurement.



### Ease of use



The convenient toolbars offer many ways to control the WiFiScope WS6 DIFF. The toolbars are fully customizable to meet the user's demands. The size of the toolbar buttons can be changed to simplify touch screen control. There are toolbars available for common operations like saving or recalling measurements, for each opened instrument, for each channel and for the quick functions. Using quick functions, complex measurements can be performed immediately by a single click.

- M Open the Quick Setup screen
- Create an Yt oscilloscope
- Create a data logger
- **I**<sup>2</sup>**C** Create an I<sup>2</sup>C analyzer
- Select a color scheme
- Hide/show the Object Tree
- Create an XY oscilloscope
- Create a multi meter
- Create a serial analyzer
- Select a toolbar scheme
- + Create a new graph
- Create a spectrum analyzer
- Create a CAN Bus analyzer
- **\( \Sigma** Create a math channel

With the cursor measurements, individually for each graph, many signal properties can be determined.

- ← Sample value at the left cursor
- → Sample value at the right cursor
- |↔| Value difference between right and left cursor
- ↑ Value at the top cursor
- ↓ Value at the bottom cursor
- ₹ Value difference between top and bottom cursor
- ☆ Slope between the cursors
- The Maximum signal value
- 4 Minimum signal value
- Top-bottom value
- RMS value of the signal
- ★ Mean value of the signal
- **o** Variance of all signal values

- **o** Standard deviation of all signal values
- √f Frequency of the signal
- √ Period time of the signal
- Land Duty cycle of the signal
- The Rise time of the signal
- **1** Fall time of the signal
- **⅓** Slew rate of the signal
- M Number of periods
- ₩ Number of pulses
- Mumber of rising/falling edges
- dBm value of the signal
- P Power of the signal

### Sophisticated mathematics for in-depth signal analysis

The Multi Channel software for the WiFiScope WS6 DIFF offers a large variety of mathematical operations like e.g. adding, subtracting, multiplying, dividing, integrating, differentiating, determining the square root, determining the logarithm, etc. These mathematical operations are available in the form of processing blocks and can be used to

process the measured signals and reference signals. Besides the basic mathematical operations, there are also several processing blocks to perform more complex operations on the data, like determining minimum or maximum values, limiting to specified range, averaging, filtering, applying gain and offset, resampling etc.

Combining these mathematical processing blocks gives unrivaled possibilities in constructing complex mathematical operations to analyze your measurements thoroughly and obtain all the information you need from your data. The results can be displayed in graphs, numeric displays and tables and can be written to disk in various common file formats.

Fin instances View Quickfunctions Took Help S M P S X B Fin 1 M D C II = ■ C II = ■ ∑ Ø ≡

This measurement determines the area of an XY graph, using multiplying, integrating and differentiating I/O's. The area is indicated in the Value window:  $16 V^2$ .

 $\sum$  Add or subtract signals

T Multiply or divide signals

✓ Determine the square root of a signal

 $|\mathcal{X}|$  Determine the absolute value of a signal

 $\Delta$  Differentiate a signal

/ Integrate a signal

log Determine the logarithm of a signal

Apply gain and offset to a signal

Apply a low pass filter to a signal

 $\overline{\mathcal{X}}$  Average a number of consecutive measurements

 $\sqrt{\phantom{a}}$  Limit the signal magnitude

Resample a signal to a different size

The mathematical processing blocks give unrivaled possibilities in constructing complex mathematical operations.

### Low noise differential measuring lead

The Measure lead TP-C812B is the only low noise differential measure lead in the market. It is designed to be used with the WiFiScope WS6 DIFF. This 2 meter long measure lead splits in two individual ends of each 1.2 meter long. The BNC connector at one end plugs directly on the instrument. The two other ends each feature a single 4 mm banana jack, on which application specific test points, clamps or probes can be plugged. The Measure lead TP-C812B is very flexible, uses shrouded banana jacks and a heat and oil resistant silicone isolation.

The Measure lead TP-C812B is very insensitive to external interfering signals. The two ends can be placed up to two meters apart, while picking up very little interference. With a conventional oscilloscope with standard oscilloscope probes this is not possible. The maximum distance between the positive side and ground of a standard oscilloscope probe is usually limited to approximately 20 cm. The Measure lead TP-C812B for the WiFiScope WS6 DIFF does not have this limitation and allows you to measure between points that are more than 2 meters apart, without picking up external interferences.



The unique Measure lead TP-C812B is your first requirement to measure between two distant points.

### Differential attenuator

Increase the input range of your WiFiScope WS6 DIFF. The Differential attenuator TP-DA10 is a differential 1:10 attenuator, specially designed to be used with the WiFiScope WS6 DIFF. The Differential attenuator TP-DA10 is placed directly on the input of the instrument and the measuring lead on the other end of the attenuator.

The Differential attenuator TP-DA10 is required when measuring voltages higher than 80 V.

### **Specifications**

Acquisition system						
Number of input channels	Isolated 4 analog					
CH1, CH2, CH3, CH4	male BNC	·		·		
Ad. Co.	WISS DIFF 1000		WGC DIFF FOO		WCC DIFF 200	
Maximum sampling rate  8 bit	WS6 DIFF-1000		WS6 DIFF-500		WS6 DIFF-200	
Measuring one channel	1 GSa/s		500 MSa/s		200 MSa/s	
Measuring two channels	500 MSa/s		200 MSa/s		100 MSa/s	
Measuring three or four channels	200 MSa/s		100 MSa/s		50 MSa/s	
12 bit						
Measuring one channel	500 MSa/s		200 MSa/s		100 MSa/s	
Measuring two channels	200 MSa/s		100 MSa/s		50 MSa/s	
Measuring three or four channels	100 MSa/s		50 MSa/s		20 MSa/s	
14 bit 16 bit	100 MSa/s 6.25 MSa/s		50 MSa/s 3.125 MSa/s		20 MSa/s 1.25 MSa/s	
TO DIC	0.23 IVI38/3		3.123 WI38/3		1.23 WI30/3	
Maximum streaming rate <sup>1 2</sup>	WS6 DIFF-1000		WS6 DIFF-500		WS6 DIFF-200	
When connected to	USB 3.0	USB 2.0 / LAN / WiFfi	USB 3.0	USB 2.0 / LAN / WiFi	USB / LAN / WiFi	
8 bit						
Measuring one channel	200 MS/s	40 MS/s	100 MS/s	40 MS/s	40 MS/s	
Measuring two channels	100 MS/s	20 MS/s	50 MS/s	20 MS/s	20 MS/s	
Measuring three or four channels	50 MS/s	10 MS/s	25 MS/s	10 MS/s	10 MS/s	
12 bit  Measuring one channel	100 MS/s	20 MS/s	50 MS/s	20 MS/s	20 MS/s	
Measuring one channels	50 MS/s	20 MS/s	25 MS/s	20 MS/s	10 MS/s	
Measuring three or four channels	25 MS/s	5 MS/s	12.5 MS/s	5 MS/s	5 MS/s	
14 bit						
Measuring one channel	100 MS/s	20 MS/s	50 MS/s	20 MS/s	20 MS/s	
Measuring two channels	50 MS/s	10 MS/s	25 MS/s	10 MS/s	10 MS/s	
Measuring three or four channels	25 MS/s	5 MS/s	12.5 MS/s	5 MS/s	5 MS/s	
16 bit	6.25 MS/s	3.125 MS/s	3.125 MS/s	3.125 MS/s	1.25 MS/s	
Sampling source	TO:0					
Internal	TCXO ±0.0001 %					
Accuracy Stability	±1 ppm over 0 ° C t	0.55 0.0				
Time base aging	±1 ppm per year	0 3 5				
External	LVDS, on auxilary cor	inectors				
Input range	10 MHz, 16.369 MHz					
Memory	Standard model		XM option via USB		XM option via LAN / Wifi	
8 bit						
Measuring one channel	1 MS / channel		256 MS / channel		64 Mpts / channel	
Measuring two channels  Measuring three or four channels	512 KS / channel 256 KS / channel		128 MS / channel 64 MS / channel		32 Mpts / channel 16 Mpts / channel	
12, 14, 16 bit	230 K3 / Criannei		04 M37 CHarrier		To Mpts / Charmer	
Measuring one channel	512 KS / channel		128 MS / channel		32 Mpts / channel	
Measuring two channels	256 KS / channel		64 MS / channel		16 Mpts / channel	-
Measuring three or four channels	128 KS / channel		32 MS / channel		8 Mpts / channel	
CH1, CH2, CH3, CH4						
Type Resolution	8, 12, 14, 16 bit user:	nded switchable inputs				
DC Accuracy		of full scale ± 1 LSB at 20 ° to	25.00			
De ricedidey	To achieve rated accu	aracy, allow the instrument to se	ettle for 20 minutes.			
Decree (C. Harris)	±200 mV	ktreme temperatures, allow add		mperatures to stabilize.	1201	
Ranges (full scale)	±400 mV		±2 V ±4 V		±20 ∨ ±40 ∨	
	±800 mV		±8 V		±80 V	
Coupling	AC/DC					
Impedance	2 MΩ / 12 pF ± 1 % 1 MΩ / 20 pF ± 1 %	when SafeGround enabled				
Noise (at 200 mV input range)	295 μV <sub>rms</sub>					
Maximum input voltage	200 V (DC + AC peak	< 10 kHz)				
Maximum common mode voltage	200 mV to 800 mV ra	nges	2 V to 8 V ranges		20 V to 80 V ranges	
	2 V		20 V		200 V	
Common Mode Rejection Ratio	-47 dB					
Bandwidth (-3dB) at 75 % of full scale input  AC coupling cut off frequency (-3dB)	250 MHz ±1.5 Hz					
Bandwidth limit, selectable per channel	± 1.5 m² Off (250 MHz)	150 MHz	100 MHz	50 MHz		
SureConnect	Optionally available (			er er coor the		
Maximum voltage on connection	200 V (DC + AC peak					
Resistance measurement	Optionally available (					
Ranges (full scale)	1 kΩ	10 kΩ	100 kΩ	1 MkΩ		
	2 kΩ 5 kΩ	20 kΩ 50 kΩ	200 kΩ 500 kΩ	2 ΜΩ		
Accuracy	1 %					
Response time (to 95 %)	<10 µs					
SafeGround	Optionally available (o		<del>-</del>			
Maximum voltage on connection	200 V (DC + AC peak	< 10 kHz)				
Maximum ground current	500 mA					
Response time	< 100 ns					

On some computers, the highest streaming rates may not be available, due to computer restrictions.
 When LAN/WiFi connected, the maximum streaming rate is limited, and depends on the quality of the network.

### WiFiScope WS6 DIFF, the differential WiFi oscilloscope packed with technology

Tulesco	
Trigger	Digital 2 levels
System	Digital, 2 levels
Source	CH1, CH2, CH3, CH4, digital external, OR
Trigger modes	Rising/falling/any edge, inside/outside window, enter/exit window, pulse width, runt pulse
Level adjustment	0 to 100 % of full scale
Hysteresis adjustment	0 to 100 % of full scale
Resolution	0.024 % (12 bits)/0.006 % (14/16 bits)
Pre trigger	0 to selected record length, 1 sample resolution
Post trigger	0 to selected record length, 1 sample resolution
Trigger hold-off	0 to 63 MSamples, 1 sample resolution
Trigger delay	0 to 16 GSamples, 1 sample resolution
Digital external trigger	
Input	Extension connector pins 1, 2
Range	0 to 2.5 V (TTL)
Coupling	DC
Jitter	≤ 1 sample

Multi instrument synchronization	
Combining instruments is only available when a When instruments are connected via LAN or Wi	
Maximum number of instruments	Limited by number available USB ports
Synchronization accuracy	0 ppm
CMI interface	2x, CMI 1, CMI 2
Required coupling cable	TP-C50H
Maximum coupling cable length	50 cm

Probe calibration	
Output	Extension connector pins 3 (signal) and 6 (ground)
Signal	Square wave
Level	-1 V to 1 V
Frequency	1 kHz



CH1, CH2, CH3, CH4	Isolated male BNC
Extra ground	2 mm gold plated banana socket next to Ch1, only with option E EMI
	OTHY WILLT OPLIOTTE EIVII

Rear					
1	510 2A	12 V DO USS	© Character Corrector	CM 2	1
	_				

LAN	RJ45 socket
USB	USB 3.0 type B Super Speed socket
Extension connector	D-sub 9 pins female
Power	3.5 mm power socket
CMI connectors 1 to 2	HDMI type C socket
Extra ground	2 mm gold plated banana socket

Physical		
Height	44 mm (1.7 inch)	
Length	187 mm (6.7 inch)	
Width	215 mm (5.2 inch)	
Weight	791 g (27.9 ounce)	

Interface	
USB	USB 3.0 SuperSpeed (5 Gbit/s)
LAN	1 Gbps
WiFi	802.11

Environmental conditions	
Operating	
Ambient temperature	20°C to 25°C (10°C to 40°C without specifications)
Relative humidity	10 to 90 % non condensing
Charging	
Ambient temperature	0°C to 35 °C
Relative humidity	10 to 95 % non condensing
Storage	
Ambient temperature	0°C to 35 °C
Relative humidity	5 to 95 % non condensing
System requirements	
PC I/O connection	USB 2.0 USB 3.0 or USB 3.1  RJ45  WiFi
Operating System	Windows 10, 32 and 64 bits Linux (via own software using the LibTiePie SDK)

Certifications and Compliances	
CE mark compliance	Yes
RoHS	Yes
EN 55011:2016/A1:2017	Yes
EN 55022:2011/C1:2011	Yes
IEC 61000-6-1:2019 EN	Yes
IEC 61000-6-3:2007/A1:2011/C11:2012	Yes
ICES-001:2004	Yes
AS/NZS CISPR 11:2011	Yes
IEC 61010-1:2010/A1:2019	Yes
UL 61010-1, Edition 3	Yes

Power	
Power	From USB, external input or built-in battery
Consumption	12 Vdc, 2 A max
External power	From power adapter
Internal battery	Li-ion
Capacity	7000 mAh, 3.7 V
Operating time	Strongly depending on instrument setup, ≥ 3 hours

Power adapter	TP-UES24LCP-120200SPA
Input	110 to 240 Vac, 50 to 60 Hz
Output	12 Vdc, 2.0 A
Dimension (height x width x length)	88 mm (h) 30 mm (w) 57 mm (l)
Replaceable mains plugs for	EU, US, AU, UK
Order number	TP-UES24LCP-120200SPA



Measure lead	TP-C812B
Connectors	
Instrument side	Isolated female BNC connector
Test point side	Red and black 4 mm shrouded banana jacks
Bandwidth	4 MHz
Safety	CAT III, 1000 V, double isolated
Dimensions	
Total length	2000 mm
Length to split	800 mm
Length individual ends	1200 mm
Veight	100 g
olor	Black
ertifications and compliances	
CE conformity	Yes
RoHS	Yes
ccessories	
Color coding rings	5 x 3 rings, various colors
rder number	TP-C812B



Differential attenuators	TP-DA10
Attenuation	X10 differential
Bandwidth	25 MHz
Maximum input voltage	300 V (DC + peak AC)
Input impedance	10 MΩ / 15 pF
Connectors	Input Female BNC
Output Male BNC Dimension (length x diameter)	ns 79 mm (l) 19 mm (d)
Weight	30 g
Order number	TP-DA10-HS6-DIFF



D-sub to BNC adapter		
Connectors		
Instrument side	9 pin D-Sub male	
Probe side	Female BNC	
Dimensions		
Length	300 mm	
Weight	30 g	
Order number	TP-BNC-09	



Accessories included	
Instrument	WiFiScope WS6 DIFF : WS6 DIFF-xxx-xx (see below)
Measure leads	4 x TP-C812B Isolated female BNC to banana differential measure leads
Differential attenuators	4 x TP-DA10 differential attenuators 1:10
Alligator clips large	8 x TP-AC80I Alligator Clips, Green, Blue, Yellow, Red and 4 x Black
Alligator clips medium	8 x TP-AC10I Alligator Clips, Green, Blue, Yellow, Red and 4 x Black
Alligator clips small	8 x TP-AC5 Alligator Clips, Green, Blue, Yellow, Red and 4 x Black
Accessories	Power adapter : TP-UES24LCP-120200SPA USB cable, 1.5 m long LAN cable, 3 m long Ground Compensation Cable : TP-GCC150 D-sub to BNC adapter : TP-BNC-09, for calibrating the HP-9250 probe, only with option G EMI probe set TP-EMI-H56, only with option E
Software	For Windows 10 via website
Drivers	For Windows 10 via website
Manual	Quick Start Guid, Instrument manual and Software manual
Carry case	1 x TP-BB453 Carry case



Optional accessories	must be ordered se	parately
Optional accessories	Order code	
Probe	HP-3250I	Probe 1:1 / 1:10. The HP-3250I can only used with option $\mathbf{G}$ Safe Groundand must be ordered separately.
Measure lead	TP-BNCI-100	BNC to banana single ended measure leads. The TP-BNCI-100 can only used with option G SafeGroundand must be ordered separately.
Back probes	TP-BP85-Set	Set of 8 back probes, green, blue, yellow, red and $4 \times$ black. The TP-BP85-SET must be ordered separately.
Differential attenuator 25X	TP-DA25	Differential attenuator, 25X, 1000 V. The TP-DA25 must be ordered separately.
Coupling cable	TP-C50H	Coupling cable to couple two instruments. The TP-C50H must be ordered separately.

Warranty			
Warranty	Two years standard, five years optional		

The WiFiScope WS6 DIFF is designed, manufactured and tested to provide high reliability. In the unlikely event you experience difficulties, the WiFiScope WS6 DIFF is fully warranted for two years. This warranty includes:

- All parts and labor (excluding probes and/or measure leads  ${\bf and/or\ batteries})$ Warranty on batteries is 6 months.

- No charge for return shipping
  Long-term 7-year support
  Upgrade to the latest software at no charge

Ordering information	
WiFiScope WS6 DIFF Model	Order code
1 GSa/s, 1 Mpts, 2 year warranty	WS6 DIFF-1000
500 MSa/s, 1 Mpts, 2 year warranty	WS6 DIFF-500
200 MSa/s, 1 Mpts, 2 year warranty	WS6 DIFF-200

Available options for the WiFiScope WS6 DIFF are:

- XM: With the extended memory option, 256 MSamples memory is available. Add XM to the order code.
   E: With the EMI option, the WiFiScope WS6 DIFF can be used as EMI pre compliance tester. The option includes the TP-EMI-HS6 probe set. The EMI option is only available on a WiFiScope WS6 DIFF-1000 and requires options XM and G to be installed as well. Add E to the order code.
- S: With the SureConnect option, connection test and resistance measurement are available on all channels. Add S to the order code.
   G: With the SafeGround option, each input can be switched to single ended, including SafeGround ground current protection. Add G to the order code.
   W5: With the extended warranty option, warranty is five years on parts and labor. Add -W5 to the order code.



This information is subject to change without notice. Copyright © 2020 TiePie engineering. All rights reserved. Revision 1.1, July, 2020.