PRODUCT BRIEF

LEAD SULFIDE INFRARED DETECTORS (1 - 3 microns)

Advantages

- New Automated Chemical Processing (ACP) produces higher yield at lower cost.
- Extremely high reliability under extreme conditions.
- Long shelf life.
- Hermetically sealed package to completely eliminate humidity attack on detection area.
- Wide range of electrical characteristics available.
- Wide range of sizes available.
- Immediate delivery.
- Compact integrated filter/detector combinations.
- 100% tested.
- State of the art microelectronics fabrication capability.
- Specializing in high density arrays.

Overview

Agiltron manufactures state-of-the-art lead sulfide devices (PbS) for room temperature operation as well as enhanced sensitivity thermoelectrically cooled operation. These devices can be supplied with integrated optical filters, pre-amplifiers or multiplexed amplifiers for high density arrays.

Listed below are typical room temperature electrical characteristics of Agiltron Automated Chemical Processing (ACP) PbS detectors.



PbS Type	Resistance (MΩ)	Time Constant (µ sec)	D* (λ, 200, 1) x 10 ¹¹	D* (λ, 620, 1) x 10 ¹¹	D* (λ,2000, 1) x 10 ¹¹	
1A	3.0 - 10.0	>400	1.5 - 2.0	1.1 - 1.5	0.6 - 0.8	
1B	0.5 - 2.0†	>400	1.5 - 2.0	1.1 - 1.5	0.6 - 0.8	
2	0.5 - 2.0	50-400	0.5 - 0.6	0.7 - 1.0	0.6 - 0.8	
3	0.5 - 2.0	<50	0.3 - 0.4	0.4 - 0.5	0.3 - 0.4	
t Using fine grid electrodes						

Tusing tine grid electrodes

Mechanical Features

Detectors are typically manufactured on 0.020" - 0.030" quartz substrates. Devices can be supplied integrated with optical condenser elements, thermoelectric (TE) coolers, and processing electronics, all in a miniature package.



Aging Characteristics

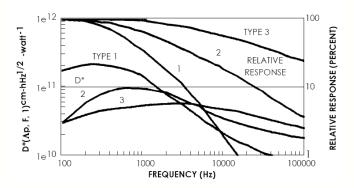
All stock detectors undergo a minimum four week aging period. Experience with detectors manufactured by the proprietary process, including the above aging period, has shown the electrical characteristics to be stable to within 10% for over a year.

Available Stock Sizes for ACP-F PbS Detectors

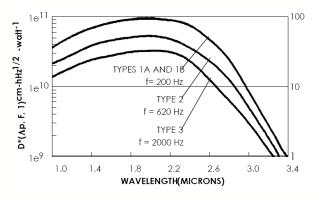
Size Code	Types 1A, 2, 3 Active Area Lx W (inches)	Substrate Size (inches)	Size Code	Type 1B Active Area L x W (inches)	Substrate Size (inches)		
PbS 1	.040 x .040	.250 x .250	PbS 1.1B	.040 x .040	.250 x .250		
PbS 2.2	.080 x .080	.250 x .250	PbS 5.5B	.200 x .200	.350 x .350		
PbS 3.3	.120 x .120	.250 x .250	PbS 11	.400 x .400	.500 x .500		
PbS 4.4	.160 x .160	.250 x .250	NOTE: Above detectors will be shipped from stock two weeks ARO.				
PbS 5.5	.200 x .200	.350 x .350					
PbS 6.6	.240 x .240	.350 x .350					
PbS 8.8	.320 x .320	.450 x .450					
PbS10.10	.400 x .400	.500 x .500					

Response of PbS Detectors

The performance curves below show the spectral and temporal characteristics for uncooled Series PbS detectors. Long wavelength cutoff varies from 2.6μ to 2.9μ depending on time constant.



Peak D* vs. Frequency for Nominal PbS
Detectors as Indicative of Figure of Merit
Variations Available



Typical Spectral Response Shows How Devices Can Be Tailored to User Spectral Requirements.



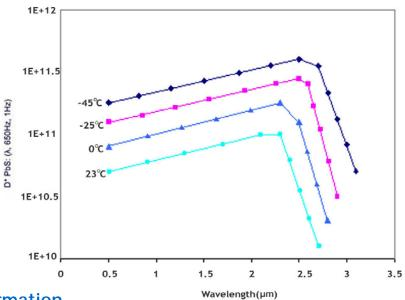
15 Presidential Way Woburn, MA 01801 Tel: (781) 935-1200

Fax: (781) 935-2040

Email: sales@agiltron.com www.agiltron.com

LEAD SULFIDE INFRARED DETECTORS (1 - 3 microns)

The typical response for PbS operates in 0.5 to 3 micron spectral region with time constants below 2 μ sec. TE-cooled packages are available with a response in the 0.5 to 3 micron region with increased D*. Typical spectral response of standard PbS detector is shown below.



Ordering Information

AMBIENT DETECTOR

PBAD-							
	Material Type	Туре	Package	Element size	Window	AR Coated	Temperature Sensor
Ambient Detector		01=Packaged IP=Integrated preamp.	1=TO-18 5=TO-5 7=TO-37 8=TO-8 9=TO-39	0=Special 1=1x1mm 2=2x2mm 3=3x3mm 4=4x4mm 5=5x5mm 6=6x6mm	0=Special 1=Spectral Filter 2=Quartz 3=Sapphire 4=Germanium 5=Silicon		00=No Themistor TH=Thermistor TC=Thermistor Calibrated

COOLED DETECTOR

PBCD-							
	Material Type	T.E.Cooled Type	Package	Element size	Window	AR Coated	Temperature Sensor
T.E.Cooled Detector	, ,	01=1 stage 02=2 stage 03=3 stage	0=special 5=T0-5 7=T0-37 8=T0-8 9=T0-39	0=Special 1=1x1mm 2=2x2mm 3=3x3mm 4=4x4mm 5=5x5mm 6=6x6mm	0=Special 1=Spectral Filter 2=Quartz 3=Sapphire 4=Germanium 5=Silicon	1=Yes	00=No Themistor TH=Thermistor TC=Thermistor Calibrated



15 Presidential Way Woburn, MA 01801 Tel: (781) 935-1200

Fax: (781) 935-2040

Email: sales@agiltron.com

www.agiltron.com