Q-TUNE

AIR COOLED, DIODE PUMPED, TUNABLE WAVELENGTH Q-SWITCHED LASER

FEATURES

Seamless laser and Optical Parametric Oscillator (OPO) integration

Turnkey performance due water-free pump laser design

Microprocessor controlled operation with self-optimisation, self-calibration capability

> 2 G shot pump diode lifetime

Hands-free, automated tuning from 210 to 2300 nm

Up to 5 mJ pulse energy in visible range

<6 cm⁻¹ linewidth

Up to 100 Hz pulse repetition rate

Internal or external triggering modes

Separate output ports for access to pump laser wavelengths

Low power consumption – from **50** to **150** W depending on model

APPLICATIONS


Temporally resolved laser spectroscopy (for example, Light Induced Fluorescence Spectroscopy (LIFS))

Non-linear laser spectroscopy

Confocal microscopy

Metrology

Photo-acoustics imaging





Q-TUNE is using Optical Parametric Oscillator (OPO) to produce tunable wavelength in 410 – 2300 nm range with linewidth narrower that 6 cm⁻¹. Optional second harmonic generator extends tuning range to 210 – 410 nm with linewidth narrower that 12 cm⁻¹. Combined with shorter than 5 ns pulse duration and up to 100 Hz pulse repetition rate Q-TUNE is perfect coherent light source for temporally resolved spectroscopy, metrology, photoacoustic imaging.

QLI breakthrough water-free laser crystal pumping technology allows to produce high quality laser beam with up to 100 mJ pulse energy. Advanced laser design resulted in very compact, user-friendly turnkey system that requires little maintenance. There is no chillers or bulky power supplies that one needs to fit under the table. All laser electronics is integrated into housing of the Q-TUNE and the only external module is mains adapter that provides 12 or 28 VDC, 50 – 150 W power (depending on model).

Both pump laser and OPO are controlled trough single Ethernet port via build-in web-server. There is no need to install control software – any computer or even cell phone with modern web-browser will be able to control Q-TUNE. API is also provided for integration with user devices.

In addition to tunable wavelength output, the Q-TUNE provides two extra ports for access to pump laser beams.

Optional extensions available by request:

- > Compact spectrometer for monitoring of OPO wavelength and linewidth.
- > Fiber coupled OPO output.

SPECIFICATIONS 1)

MODEL	Q-TUNE		
	-C10	-E10	-C100
Wavelength range 2)	'		
OPO	410 – 2300 nm		
SH extension	210 – 410 nm		
Pulse repetition rate 3)	10 Hz	10 Hz	100 Hz
Pulse energy 4)	> 1 mJ	> 5 mJ	> 1 mJ
Linewidth	< 6 cm ⁻¹		
Pulse duration 5)	< 5 ns		
Pulse-to-pulse stability 6)	< 4.5 % RMS		
Power drift 7)	± 3.0 %		
Polarization	vertical		
Typical beam diameter 8)	3 mm	5 mm	3 mm
Typical beam divergence 9)	< 3 mrad	< 5 mrad	< 3 mrad
Jitter 10)	< 0.5 ns RMS		

PUMP LASER OUTPUTS 11)			
Max pulse energy at 12)			
Fundamental	15 mJ	50 mJ	15 mJ
2 nd harmonic	7 mJ	20 mJ	7 mJ
3 rd harmonic	5 mJ	20 mJ	5 mJ

DIMENSIONS

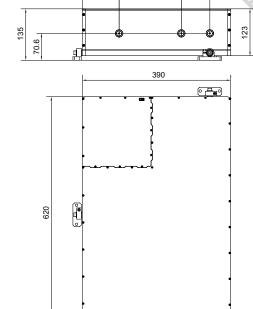
Laser head (W×L×H)	$390 \times 620 \times 135 \text{ mm}^3$	$390 \times 620 \times 145 \text{ mm}^3$
Power adapter (W×L×H) 13)	$52 \times 116 \times 33 \text{ mm}^3$	$80 \times 200 \times 60 \text{ mm}^3$

OPERATING REQUIREMENTS

	,		
Cooling requirements	air cooled (water-free)		
Ambient temperature	15 – 25 °C		
Relative humidity	10 – 80 % (non-condensing)		
Mains voltage	90 – 230 VAC, single phase, 47 – 63 Hz ¹⁴⁾		
Average power consumption	<50 W	<100 W	<150 W

- 1) Due to continuous improvements all specifications are subject to change. Unless stated otherwise all specifications are measured at 450 nm and max pulse repetition rate. The parameters marked typical are not specifications. They are indications of typical performance and will vary with each unit we manufacture.
- Optional extension down to 210 nm is available with second harmonic generator.
- ³⁾ Factory-set pulse repetition rate in internal triggering mode. Pulse repetition rate can be divided-down to 1 Hz.
- 4) Measured at 450 nm output. See tuning curves for pulse energies at other wavelengths.
- 5) FWHM level at 1064 nm, measured $with \ 350 \ ps \ rise \ time \ photodiode.$
- 6) Measured during 30 seconds operation after warm-up.
- 7) Over 8 hour period after 20 minutes of warm-up, when ambient temperature variation is less than ±2 °C. Power value is calculated every 1 second.
- 8) Beam diameter is measured 20 cm from laser output at the 4σ level.
- ⁹⁾ Full angle measured at the 4σ level.
- $^{10)}$ In respect to falling edge of pump diode $triggering\ pulse.$
- ¹¹⁾ Laser pulse energy is optimized for OPO pumping and may differ from stand-alone laser specifications.
- Outputs can be configured for simultaneous or non-simultaneous with OPO operation. Values indicated here are for non-simultaneous operation.
- $^{13)}$ Power adapter size depends of model.
- Laser can be powered from appropriate 12 or 28 VDC power source, depending on model. Please inquire for details.

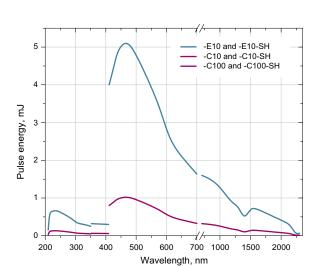
DANGER



163

Dimensional drawing of Q-TUNE-C10 and Q-TUNE-C10-SH (in mm)





Q-TUNE tuning curves

上海昊量光电设备有限公司

中国区代理

www.auniontech.com 电话: 185 0177 0670 邮箱: jiabin-wei@auniontech.com 上海市徐汇区漕宝路 86 号光大会展中心 F 座 3 楼 Quantum Light Instruments Ltd. Mokslininku 6A LT-08412, Vilnius, Lithuania

Phone: +370 5 250 3717 Fax: +370 5 250 3716

Email: sales@qlinstruments.com